

Blizzard Bag

Kindergarten

Day 1

Please complete and
return to school



Name _____

Alphabet Worksheet
Match Uppercase and
Lowercase Letters

Draw a line to match each of the uppercase letters on the left side of the page to the lowercase letter on the right.

D

b

E

a

A

e

C

d

B

c



Name _____

Alphabet Worksheet
Match Uppercase and
Lowercase Letters

Draw a line to match each of the uppercase letters on the left side of the page to the lowercase letter on the right.

H

f

J

i

I

h

F

g

G

j



Name _____

Alphabet Worksheet
Match Uppercase and
Lowercase Letters

Draw a line to match each of the uppercase letters on the left side of the page to the lowercase letter on the right.

M

l

L

o

O

n

K

m

N

k



Name _____

Alphabet Worksheet
Match Uppercase and
Lowercase Letters

Draw a line to match each of the uppercase letters on the left side of the page to the lowercase letter on the right.

P

q

R

t

T

s

Q

p

S

r



Name _____

Alphabet Worksheet
Match Uppercase and
Lowercase Letters

Draw a line to match each of the uppercase letters on the left side of the page to the lowercase letter on the right.

U

x

Z

y

V

z

X

u

W

v

Y

w

Name _____

10

Number Worksheet
Count to Ten (10)

Practice counting to ten (10) by filling in the missing numbers below.

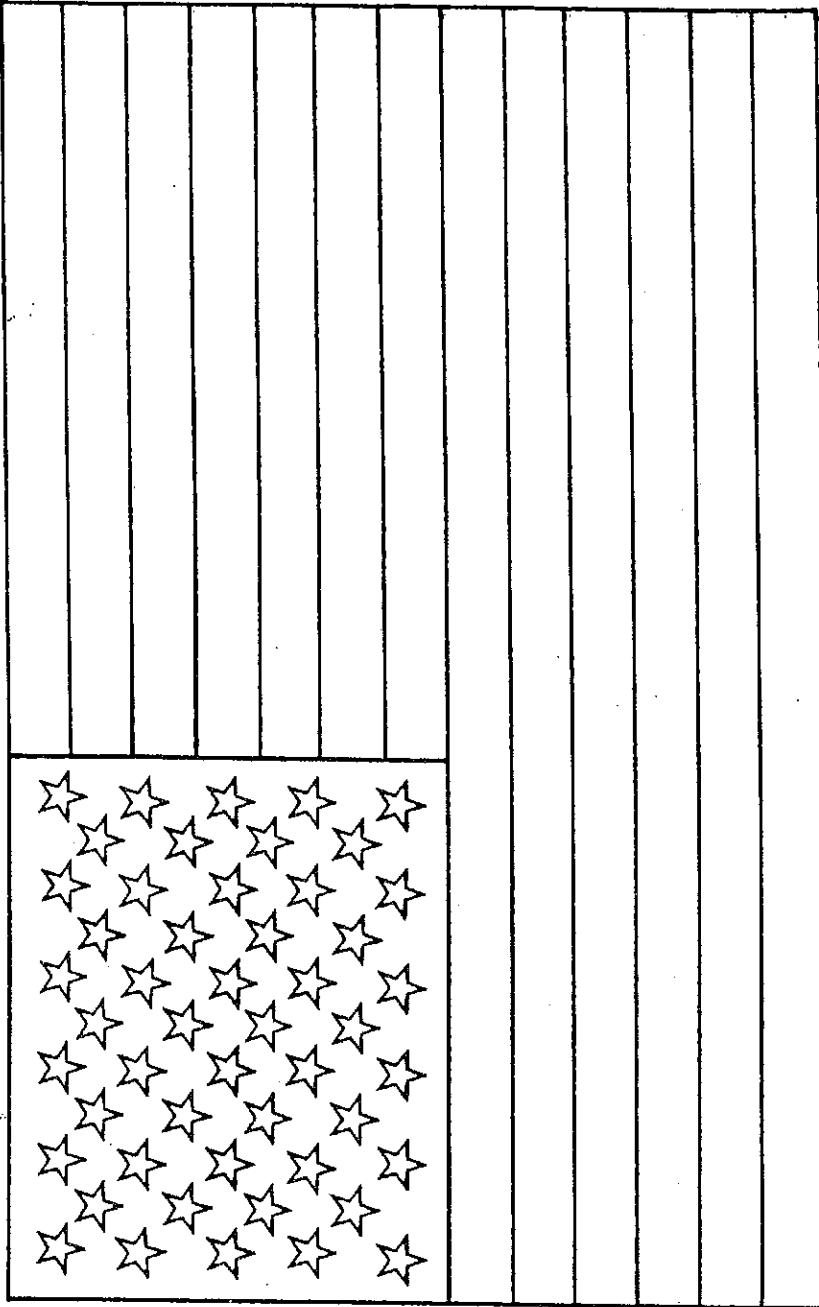

1			4	
	7			

Name _____

Color the flag. Say the pledge.
Trace the letters.

Pledge of Allegiance

I pledge allegiance
to the flag of the
United States of America
and to the Republic
for which it stands,
one Nation under God,
indivisible, with liberty
and justice for all.




We say the pledge!

Name _____

Our Bodies Have Many Parts

Cut and then paste the labels. Color the picture.



1. shoulder	3. leg	2. elbow	7. hand
5. head	6. arm	8. knee	4. foot

Blizzard Bag

Kindergarten


Day 2

Please complete and
return to school

Printing: Uppercase Alphabet




Always start at the top and touch the bottom line.

A	B	C	D	E	F	G
H	I	J	K	L	M	N
O	P	Q	R	S	T	U
V	W	X	Y	Z	 Way to play!	

Printing: Lowercase Alphabet



Start letters on the top line or dotted middle line except for the e.

a	b	c	d	e	f	g
.
h	i	j	k	l	m	n
.
o	p	q	r	s	t	u
.
v	w	x	y	z	 Way to play!	
.		

20

Name _____

Number Worksheet
Count to Twenty (20)

Practice counting to twenty (20) by filling in the missing numbers below.

		3		
	7			
11				15
		18		



Name _____

Number Worksheet
Count to Fifty (50)

Practice counting to fifty (50) by filling in the missing numbers below.

		3			6				
	12						18		
21						27			
			34						40
				45				49	

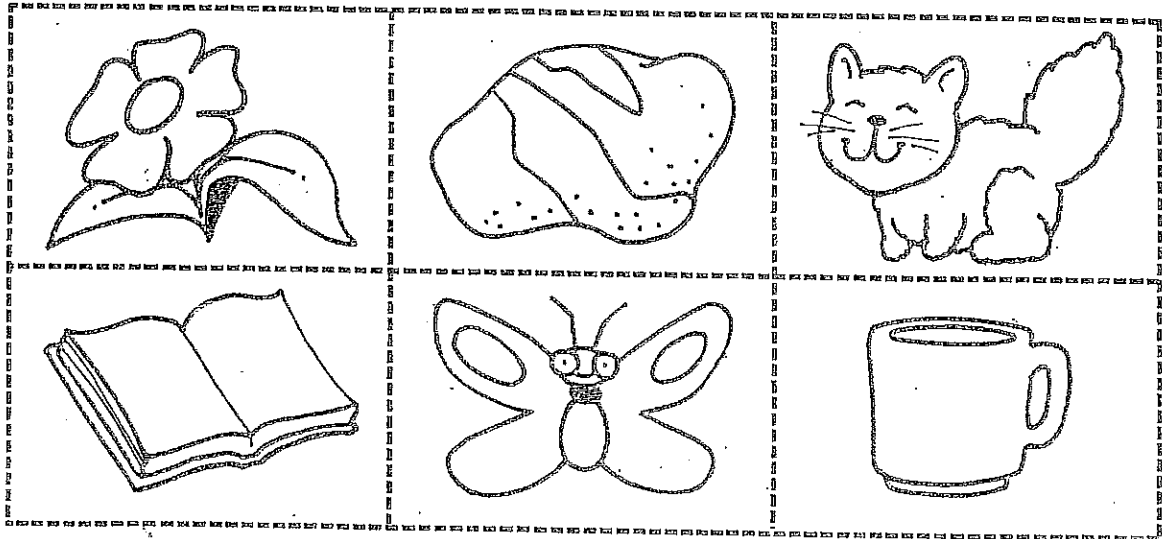






Name _____

Living or Nonliving?

There are many things in our world. Some are living. Some are nonliving. Cut and then paste the pictures in the correct places. Trace the words. Color the pictures.

living

nonliving



A Season Book


Make your own book. Trace the words. Cut out the pictures. Staple the pages together.



Winter



Spring



Summer



Fall

Blizzard Bag

Kindergarten

Day 3


Please complete and
return to school


Name: _____


Sight Words

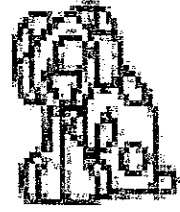


see have my like

I a pencil. 

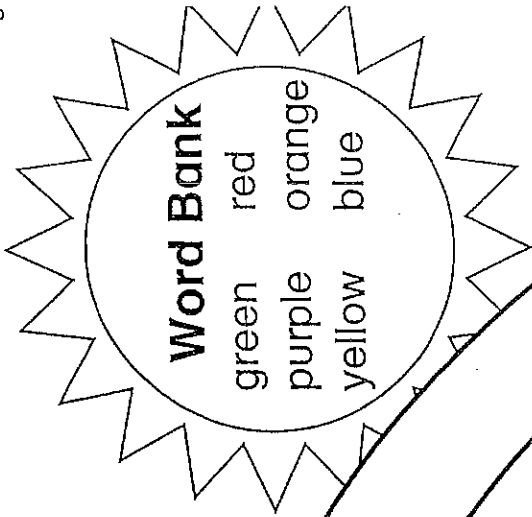
I my friends. 

I my mom. 

I love dog. 

Name _____

Under the Rainbow



r _____

o _____

y _____

g _____

b _____

p _____



Directions:
Count to 100 by 10's.
Color each number you say RED.

Name _____

1	2	3	4	5	6	7	8	9	10
11	12	13	14	15	16	17	18	19	20
21	22	23	24	25	26	27	28	29	30
31	32	33	34	35	36	37	38	39	40
41	42	43	44	45	46	47	48	49	50
51	52	53	54	55	56	57	58	59	60
61	62	63	64	65	66	67	68	69	70
71	72	73	74	75	76	77	78	79	80
81	82	83	84	85	86	87	88	89	90
91	92	93	94	95	96	97	98	99	100

Name _____


100

Number Worksheet


Count to One Hundred (100)

Practice counting to one hundred (100) by filling in the missing numbers below.


1	2						8		
11					16				
		23						29	
						37			
				45					
	52								60
			64						
71							78		
	82				86				
		93						99	



1→



2→



3→



4→

Cut out these picture boxes. Then paste them onto their matching numbered boxes in the scene.

